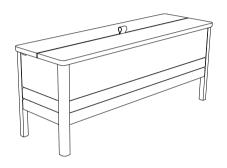
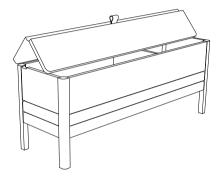
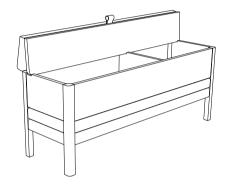
## A LINE STORAGE BENCH

Assembly guide

formandrefine.com







## STEP 1

The storage bench is ready to use when it is unpacked. It can be placed near a wall or standing in an open space.

## STEP 2

For opening the storage bench lift the leather handle in the seat. The seat will slide on its cabinet and stop when it falls into place in the notch.

## STEP 3

When closing the storage bench lift the front part on the seat while holding the leather handle and let it slide to closed position.