BUSTER+ PUNCH








[ product.

# **EUROPEAN CUSTOM ELECTRICITY.** ]

Buster + Punch's Electricity collection is a one-stop solution that effortlessly ties together entire spaces, homes and contract interiors. The units feature a flat plate and are crowned with our trademark coin screws and diamond-cut knurled knobs and toggles – for unrivalled tactility.

Select from complete solid metal fixtures in white, steel, brass, smoked bronze and black with additional detail kits for customisation. The range is optimised, fully engineered and code approved for European residential and contract applications.

### [ how. CREATE YOUR OWN CUSTOM SWITCH, DIMMER OR MODULE DESIGNS. ]



### **CONTENTS EXAMPLE 2 TOGGLE SWITCHES** 3 MODULE DIMMERS 7 [ module. DOUBLE TOGGLE. 1 SOCKETS / SCHUKO TYPE F 10 DIMMER. ] I module. [ module. DIMMER. ] 1G-4G WALL PLATES / HORIZONTAL 14 2G-4G WALL PLATES / VERTICAL 19 PLATE WALL PLATES / NO INFILL 23 [ plate. 3G BLACK. SOCKET MODULES 29 MODULES 30 DETAIL KIT SWITCH MODULES 32 [ module. TOGGLE / BRASS. ] DIMMER MODULES 33 í module. DIMMER / BRASS. 1 OUTLET / BRASS. ] **DIMMER MODULES** I module. 34 BACKBOXES 35

2



[ product.

# **TOGGLE SWITCHES**

[ knurl. CROSS. ]
[ range. ELECTRICITY. ]

[ born. LONDON. ]

A solid metal toggle switch with diamond-cut knurling. The switch is finished with a solid metal flat plate and our signature coin screws. Available in five different finishes, they can be used in combination with our matching dimmers, sockets and USB outlets













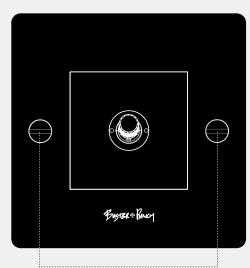


3

### [ type. 1G TOGGLE SWITCH.]

### [ info. MEASUREMENTS. ]

### 90 mm



60 mm

### [ info. SPECIFICATIONS. ]

A 1G toggle switch. The toggle arm is made from solid metal and features our signature, diamond-cut, cross knurl pattern. This switch is 2 way.

90 mm

### [ info. SPECIFICATIONS. ]

Module Code: CTM-142035 (1 per unit)

Style: On / Off Toggle Switch

10AX 250VAC ONLY

 $2 \ way \ switching \ (can \ be \ controlled \ from \ 2 \ locations)$ 

\*Certified for use in UK, Europe and Russia :

UKCA / CE / EAC

### [ info. CARE INSTRUCTIONS. ]

Wipe with lint free cloth with no loose hairs, avoid using any chemicals. Please note that finishes may age naturally with time and regular use.

[ finish. ] [sku. ]

White CTG-141964

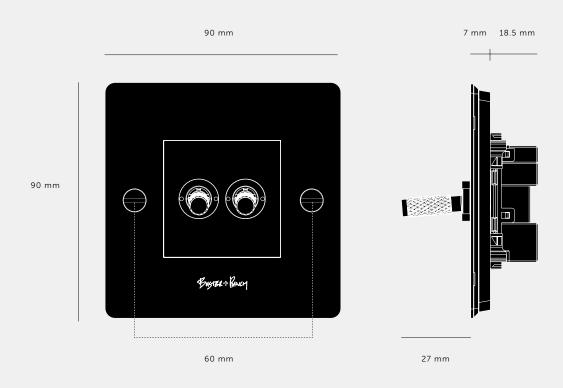
Steel CTG-071967

Brass CTG-051966

Smoked Bronze CTG-091968

Black CTG-021965

### [ please. NOTE. ]



### [ info. SPECIFICATIONS. ]

A 1G double toggle switch. The toggle arm is made from solid metal and features our signature, diamond-cut, cross knurl pattern. This switch is 2 way.

### [ info. SPECIFICATIONS. ]

Module Code: CTM-142035 (2 per unit)

Style: On / Off Toggle Switch

10AX 250VAC ONLY

 $\ensuremath{\text{2}}$  way switching (can be controlled from 2 locations)

\*Compatible with 2-3 Way switching

\*Certified for use in UK, Europe and Russia: CE / EAC

### [ info. CARE INSTRUCTIONS. ]

Wipe with lint free cloth with no loose hairs, avoid using any chemicals. Please note that finishes may age naturally with time and regular use.

[ info. FINISH & SKU NUMBERS	. ]
------------------------------	-----

[ finish. ] [sku. ]

White CTG-141969

Steel CTG-071972

Brass CTG-051971

Smoked Bronze CTG-091973

Black CTG-021970

### [ please. NOTE.]

[ info. FAQ SHEET. ]

CATEGORY	QUESTION	ANSWER
TOGGLE	Do you stock an intermediate (3 way switch)?	Yes, you can select the intermediate switch module in the 'custom plates and modules' option. Intermediate 3 way Toggle Switch (CTM-142037)
TOGGLE	Are your switches suitable for smart homes?	We produce a Single Throw 2-way retractive switch (CTM-142036); it is sprung and sends a momentary signal returning to its original state after being pressed.  It's useful in smart home applications because that signal can be programmed to trigger a wide variety of functions.
CUSTOMISE	Can I customise the appearance of my toggle switch?	Our toggle modules are customisable with interchangeable 'detail kits' in five finishes.  Refer to our website for options, or contact one of our sales representatives for more information.
CUSTOMISE	I need more than 2 switches in the same location. Do I need to have separate plates?	Aside from our single and double toggle complete products, we supply plates up to 4G with interchangeable modules and detail kits for ultra-flexibility.  Please refer to our website for purchasing options, or contact one of our sales representatives for more information.
CUSTOMISE	Can I combine different modules on the same plate?	Our plates are designed to fit a combination of sockets, dimmers and toggles. Please refer to our website for options, or contact one of our sales representatives for more information.
INSTALL	Can I install my toggle myself?	We strongly recommend that our products are always installed by a qualified electrician. Always refer to the safety notices within the instruction manual before attempting any electrical installation.





[ product.

# DIMMERS

[ knurl. CROSS. ]

[ range. **ELECTRICITY.** ]

[ born. LONDON. ]

A solid metal dimmer switch with diamond-cut knurling. The switch is finished with a solid metal flat plate and our signature coin screws. Available in five different finishes, they can be used in combination with our matching toggle switches, sockets and USB outlets.







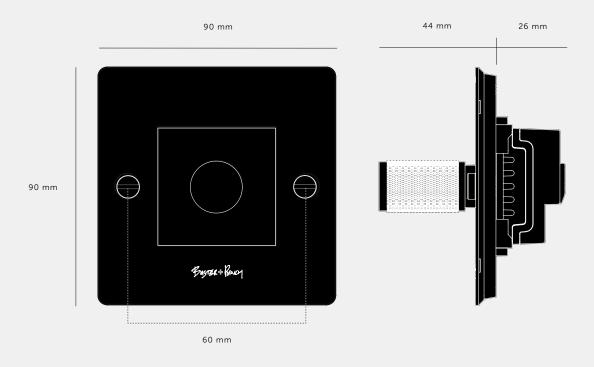








### [ info. MEASUREMENTS.]



### [ info. SPECIFICATIONS. ]

A 1G dimmer switch. Includes matching solid metal dimmer knob with our signature cross-knurl and coin screws.

Retractive switch compatible only, 250W LED (max).

### [ info. SPECIFICATIONS. ]

Module Code: CDM-142038 (1 per unit)

Style: Push ON/OFF rotary dimmer with multi location

dimming via retractive switches.

Input: 240VAC ~ 50Hz

Dimming Type:

Auto Detect Trailing / Leading edge dimming

10-350W: When used with incandescent lamps

3-250W: When used with dimmable LED lamps.

Operating Temperature: 0-55 C Humidity: 10-90% R.H .

Certified for use in UK, Europe and Russia: UKCA / CE / EAC

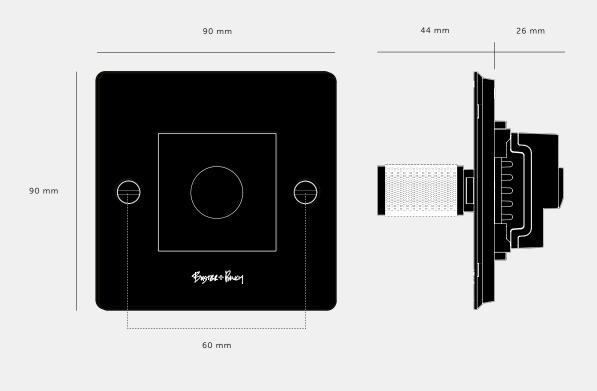
\*Not compatible with regular retractive switching

### [ info. CARE INSTRUCTIONS. ]

Wipe with lint free cloth with no loose hairs, avoid using any chemicals. Please note that finishes may age naturally with time and regular use.

[ info. FINISH & SKU NUMBERS. ]		
[ finish. ]	[sku.]	
White	CDR-141974	
Steel	CDR-071977	
Brass	CDR-051976	
Smoked Bronze	CDR-091978	
Black	CDR-021975	

### [ please. NOTE.]



### [ info. SPECIFICATIONS. ]

A 1G dimmer switch. Includes matching solid metal dimmer knob with our signature cross-knurl and coin screws.

2-3 way switch compatible only, 100w LED (max).

### [ info. SPECIFICATIONS. ]

Module Code: CDM-012405 (1 per unit)

Style: Push ON/OFF rotary dimmer with 2 way switching

Compatible with regular 2-3 Way switching

Input: 250VAC 50Hz

Dimming Type: Trailing edge dimming

10-250W: When used with incandescent lamps

2-100W: When used with dimmable LED lamps.

Operating Temperature: 0 - 55 C Humidity: 10 - 90% R.H.

Certified for use in UK, Europe and Russia: UKCA / CE / EAC

 ${\tt *Not\ compatible\ with\ retractive\ switching}.$ 

### [ info. CARE INSTRUCTIONS. ]

Wipe clean with a dry, non-abrasive microfiber cloth. Avoid use of chemical cleaners. Please note that finishes may age naturally with time and regular use.

### [ info. FINISH & SKU NUMBERS. ]

[ finish. ]	[sku. ]
White	CDR-142385
Steel	CDR-072388
Brass	CDR-052387
Smoked Bronze	CDR-092389
Black	CDR-022386

### [ please. NOTE.]



[ product.


# SOCKETS / SCHUKO TYPE F

[ knurl. CROSS. ]
[ range. ELECTRICITY. ]
[ born. LONDON. ]

A power outlet finished with a solid metal flat plate and our signature coin screws. Available in five different finishes, they can be used in combination with our matching dimmers and toggle switches.







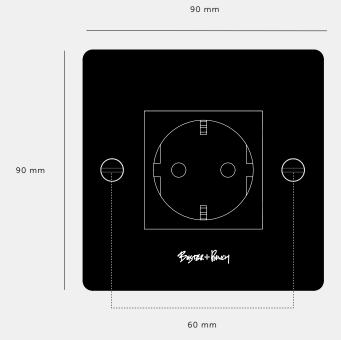


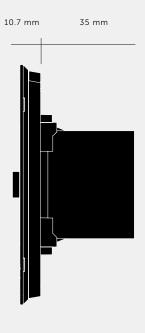






[ info. MEASUREMENTS. ]





### [ info. SPECIFICATIONS. ]

\*For white products, module is finished in white.
For all other finishes (steel, brass, smoked bronze, black),
module is finished in black.

# [ info. SPECIFICATIONS. ]

Module Code: CSM-021896/ CSM-141904 (1 per unit)

Style: Schuko Socket Type F

Outlet: 250 V ~ / 50-60 Hz / 16A

\*Certified for use in UK, Europe and Russia: UKCA / CE / EAC

[info.	FINISH	ક	SKU	NUMBERS.]
-				

[finish.] [sku.]

White CSC-141979

Steel CSC-071982

Brass CSC-051981

Smoked Bronze CSC-091983

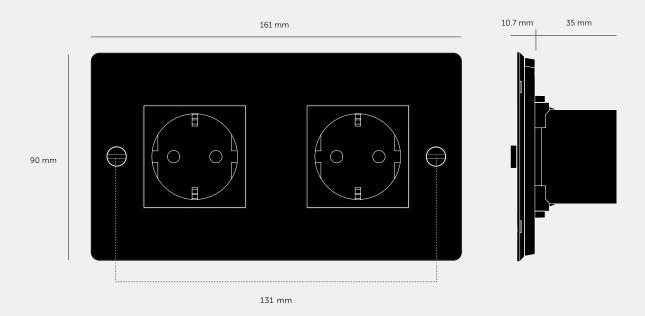
Black CSC-021980

### [ info. CARE INSTRUCTIONS. ]

Wipe with lint free cloth with no loose hairs, avoid using any chemicals. Please note that finishes may age naturally with time and regular use.

### [ please. NOTE.]

[ info. MEASUREMENTS. ]



### [ info. SPECIFICATIONS. ]

\*For white products, module is finished in white.
For all other finishes (steel, brass, smoked bronze, black),
module is finished in black.

# [ info. SPECIFICATIONS. ]

Module Code:CSM-021896/ CSM-141904 (2 per unit)

Style: Schuko Socket Type F

Outlet: 250 V ~ / 50-60 Hz / 16A

\*Certified for use in UK, Europe and Russia: UKCA / CE / EAC

[ info. FINISH & SKU NUMBERS. ]		
[ finish. ]	[sku.]	
White	CSC-141984	
Steel	CSC-071987	
Brass	CSC-051986	
Smoked Bronze	CSC-091988	

CSC-021985

### [ info. CARE INSTRUCTIONS. ]

Wipe with lint free cloth with no loose hairs, avoid using any chemicals. Please note that finishes may age naturally with time and regular use.

### [ please. NOTE.]

Black

[ type. **SOCKET.**]

[ info. FAQ SHEET. ]

CATEGORY	QUESTION	ANSWER
CUSTOMISE	Can I customise the appearance of my sockets?	Our plates are customisable with interchangeable 'detail kits' in five finishes. Please refer to our website for colour options.
CUSTOMISE	Can I combine different modules on the same plate?	Our plates are designed to accommodate a combination of modules, from 1G - 4G. Please refer to our website for purchasing options or contact one of our sales representatives for more information.
INSTALL	Can I install my socket myself?	We strongly recommend that our products are always installed by a qualified electrician. Always refer to the safety notices within the instruction manual before attempting any electrical installation.
INSTALL	Will this socket work with my existing wall box?	Please reference the key dimensions of the module and mounting holes when checking compatibility.






[ product

# 1G-4G WALL PLATES / HORIZONTAL

[ with. INFILLS. ]
[ range. ELECTRICITY. ]
[ detail. COIN SCREW. ]

EU Plates are made in a variety of finishes with our signature solid metal coin screws. EU plates can be combined with module inserts to suit all your electrical, data, sound & AV needs. Module inserts can be purchased seperately.





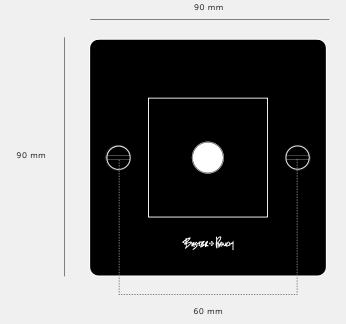


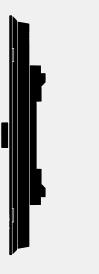





[ type. 1G WALL PLATE. ]

[ info. MEASUREMENTS. ]





10.7 mm



### [ info. SPECIFICATIONS. ]

Each plate fits: up to 2 switches / 1 dimmer.

\*For white products, module is finished in white.
For all other finishes (steel, brass, smoked bronze, black),
module is finished in black.

# [ info. RECOMMENDED. ]

Each plate fits: up to 2 switches / 1 dimmer.

1G back box - depth depending on module insert.

[ info. FINISH & SKU NUMBERS. ]		
[ finish. ]	[sku. ]	
White	CPL-141989	
Steel	CPL-071992	
Brass	CPL-051991	
Smoked Bronze	CPL-091993	
Black	CPL-021990	

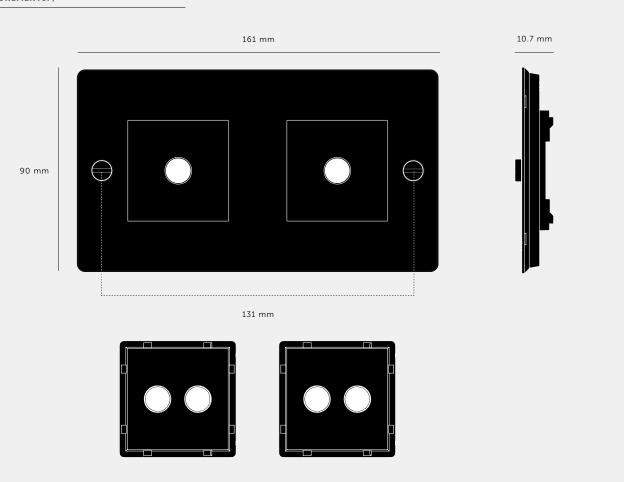
### [ info. CARE INSTRUCTIONS. ]

Wipe with lint free cloth with no loose hairs, avoid using any chemicals. Please note that finishes may age naturally with time and regular use.

### [ please. NOTE.]

[ type. **2G WALL PLATE.** ]

[ info. MEASUREMENTS. ]



### [ info. SPECIFICATIONS. ]

Each plate opening fits up to:

2 switches / 1 dimmer / 1 power / 1 module insert.

\*For white products, module is finished in white.
For all other finishes (steel, brass, smoked bronze, black),
module is finished in black.

### [ info. **RECOMMENDED.**]

2G back box - depth depending on module insert.

[ info. FINISH & SKU NUMBERS. ]		
[ finish. ]	[sku.]	
White	CPL-141994	
Steel	CPL-071997	
Brass	CPL-051996	
Smoked Bronze	CPL-091998	
Black	CPL-021995	

### [ info. CARE INSTRUCTIONS. ]

Wipe with lint free cloth with no loose hairs, avoid using any chemicals. Please note that finishes may age naturally with time and regular use.


### [ please. NOTE.]

[ type. **3G WALL PLATE.** ]


[ info. MEASUREMENTS. ]

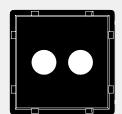
90 mm


232 mm 10.7 mm











### [ info. SPECIFICATIONS. ]

Each plate opening fits up to 2 switches / 1 dimmer / 1 power / 1 module insert.

\*For white products, Socket & data inserts are finished in white. For all other finishes (steel, brass, smoked bronze, black), inserts are finished in black except for Swiss, Danish and Italian sockets, which are graphite.

### [ info. RECOMMENDED. ]

3G back box - depth depending on module insert.

[ info. FINISH & SKU NUMBERS. ]		
[ finish. ]	[sku.]	
White	CPL-141999	
Steel	CPL-072002	
Brass	CPL-052001	
Smoked Bronze	CPL-092003	
Black	CPL-022000	

### [ info. CARE INSTRUCTIONS. ]


Wipe with lint free cloth with no loose hairs, avoid using any chemicals. Please note that finishes may age naturally with time and regular use.


### [ please. NOTE.]


[ type. 4G WALL PLATE. ]


[ info. MEASUREMENTS. ]

90 mm 10.7 mm









### [ info. SPECIFICATIONS. ]

Each plate opening fits up to 2 switches / 1 dimmer / 1 power / 1 module insert.

\*For white products, Socket & module inserts are finished in white. For all other finishes (steel, brass, smoked bronze, black), inserts are finished in black except for Swiss, Danish and Italian sockets, which are graphite.

### [ info. **RECOMMENDED.**]

4G back box - depth depending on module insert.

[ info. FINISH & SKU NUMBERS. ]		
[ finish. ]	[sku. ]	
White	CPL-142004	
Steel	CPL-072007	
Brass	CPL-052006	
Smoked Bronze	CPL-092008	
Black	CPL-022005	

### [ info. CARE INSTRUCTIONS. ]

Wipe with lint free cloth with no loose hairs, avoid using any chemicals. Please note that finishes may age naturally with time and regular use.

### [ please. NOTE.]



# 2G-4G WALL PLATES / **VERTICAL**

[ knurl. CROSS. ]

[ range. **ELECTRICITY.** ]

[born. LONDON.]

EU Plates are made in a variety of finishes with our signature solid metal coin screws. EU plates can be combined with module inserts to suit all your electrical, data, sound  $\updeta$  AV needs. Module inserts can be purchased seperately.





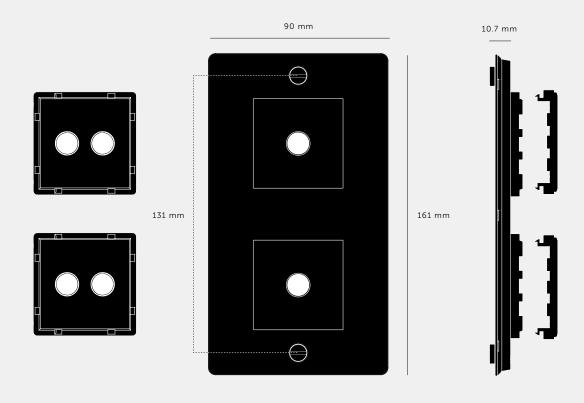






[ type. **2G WALL PLATE.** ]

[ info. MEASUREMENTS.]



### [ info. SPECIFICATIONS. ]

Each plate opening fits up to 2 switches / 1 dimmer / 1 power / 1 module insert.

\*For white products, Socket & module inserts are finished in white. For all other finishes (steel, brass, smoked bronze, black), inserts are finished in black except for Swiss, Danish and Italian sockets, which are graphite.

### [ info. **RECOMMENDED.**]

2G back box - depth depending on module insert.

[ info. FINISH & SKU NUMBERS. ]		
[ finish. ]	[sku.]	
White	CPL-142390	
Steel	CPL-072393	
Brass	CPL-052392	
Smoked Bronze	CPL-092394	
Black	CPL-022391	

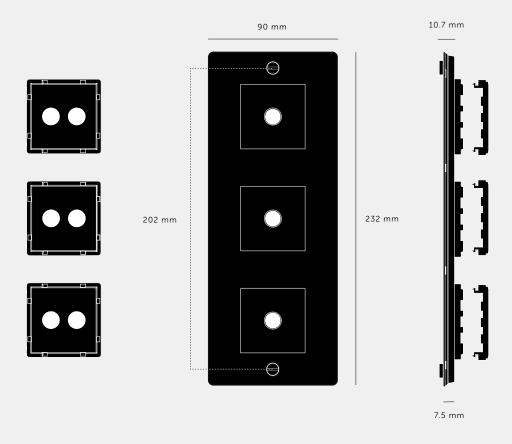
### [ info. CARE INSTRUCTIONS. ]

Wipe with lint free cloth with no loose hairs, avoid using any chemicals. Please note that finishes may age naturally with time and regular use.

### [ please. NOTE.]

[ type. **3G WALL PLATE.** ]

[ info. MEASUREMENTS. ]



### [ info. SPECIFICATIONS. ]

Each plate opening fits up to 2 switches / 1 dimmer / 1 power / 1 module insert.

\*For white products, Socket & module inserts are finished in white. For all other finishes (steel, brass, smoked bronze, black), inserts are finished in black except for Swiss, Danish and Italian sockets, which are graphite.

### [ info. **RECOMMENDED.**]

3G back box - depth depending on module insert.

[ info. FINISH & SKU NUMBERS. ]		
[ finish. ]	[sku. ]	
White	CPL-142395	
Steel	CPL-072398	
Brass	CPL-052397	
Smoked Bronze	CPL-092399	
Black	CPL-022396	

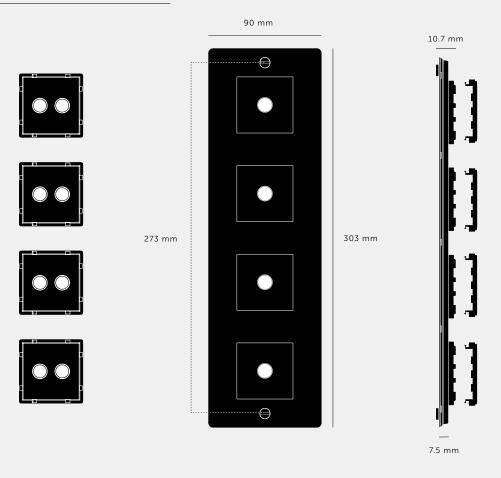
### [ info. CARE INSTRUCTIONS. ]

Wipe with lint free cloth with no loose hairs, avoid using any chemicals. Please note that finishes may age naturally with time and regular use.

### [ please. NOTE.]

[ type. 4G WALL PLATE. ]

[ info. MEASUREMENTS.]



### [ info. SPECIFICATIONS. ]

Each plate opening fits up to:-

2 switches / 1 dimmer / 1 power / 1 module insert.

\*For white products, Socket & module inserts are finished in white. For all other finishes (steel, brass, smoked bronze, black), inserts are finished in black except for Swiss, Danish and Italian sockets, which are graphite.

### [ info. **RECOMMENDED.**]

Each plate opening fits up to:-

2 switches / 1 dimmer / 1 power / 1 module insert.

4G back box - depth depending on module insert.

### [ info. CARE INSTRUCTIONS. ]

Wipe with lint free cloth with no loose hairs, avoid using any chemicals. Please note that finishes may age naturally with time and regular use.

### [ info. FINISH & SKU NUMBERS.]

[ finish. ] [sku. ]

White CPL-142400

Steel CPL-072403

Brass CPL-052402

Smoked Bronze CPL-092404

Black CPL-022401

### [ please. NOTE.]



[ product

# WALL PLATES / NO INFILL

[ detail. COIN SCREW. ]
[ range. ELECTRICITY. ]
[ born. LONDON. ]

EU Plates are made in a variety of finishes with our signature solid metal coin screws. EU plates can be combined with module inserts to suit all your electrical, data, sound  $\vartheta$  AV needs. Module inserts can be purchased seperately.



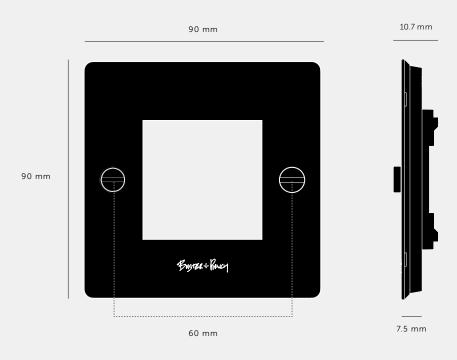








[ info. MEASUREMENTS. ]



### [ info. SPECIFICATIONS. ]

Each plate fits 1 power / 1 module insert.

\*For white products, Socket  $\theta$  module inserts are finished in white. For all other finishes (steel, brass, smoked bronze, black), inserts are finished in black except for Swiss, Danish and Italian sockets, which are graphite.

### [ info. RECOMMENDED. ]

1G back box - depth depending on module insert.

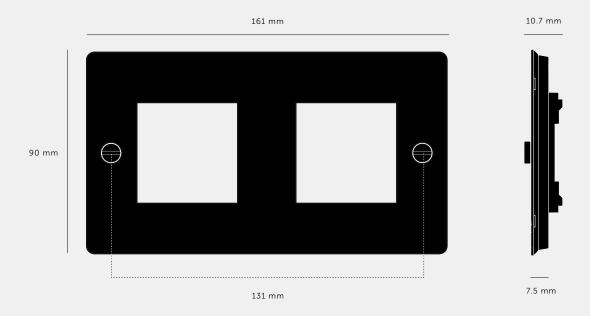
[ info. FINISH & SKU NUMBERS. ]		
[ finish. ]	[sku.]	
White	CPL-142009	
Steel	CPL-072012	
Brass	CPL-052011	
Smoked Bronze	CPL-092013	
Black	CPL-022010	

### [ info. CARE INSTRUCTIONS. ]

Wipe with lint free cloth with no loose hairs, avoid using any chemicals. Please note that finishes may age naturally with time and regular use.

### [ please. NOTE.]

[ info. MEASUREMENTS.]



### [ info. SPECIFICATIONS. ]

Each plate fits 1 power / 1 module insert.

\*For white products, Socket & module inserts are finished in white. For all other finishes (steel, brass, smoked bronze, black), inserts are finished in black except for Swiss, Danish and Italian sockets, which are graphite.

# [ info. RECOMMENDED. ]

Recommended back box:

2G back box - depth depending on module insert.

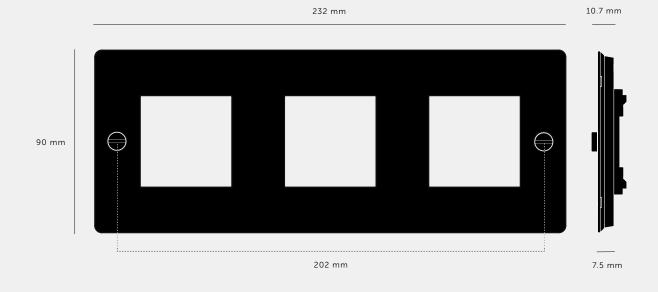
[ info. FINISH & SKU NUMBERS. ]		
[sku.]		
CPL-142014		
CPL-072017		
CPL-052016		
CPL-092018		
CPL-022015		

### [ info. CARE INSTRUCTIONS. ]

Wipe with lint free cloth with no loose hairs, avoid using any chemicals. Please note that finishes may age naturally with time and regular use.

### [ please. NOTE.]

[ info. MEASUREMENTS.]



### [ info. SPECIFICATIONS. ]

Each plate fits 1 power / 1 module insert.

\*For white products, Socket & module inserts are finished in white. For all other finishes (steel, brass, smoked bronze, black), inserts are finished in black except for Swiss, Danish and Italian sockets, which are graphite.

# [ info. SPECIFICATIONS. ]

3G back box - depth depending on module insert.

[ info. FINISH & SKU NUMBERS. ]		
[sku.]		
CPL-142019		
CPL-072022		
CPL-052021		
CPL-092023		
CPL-022020		

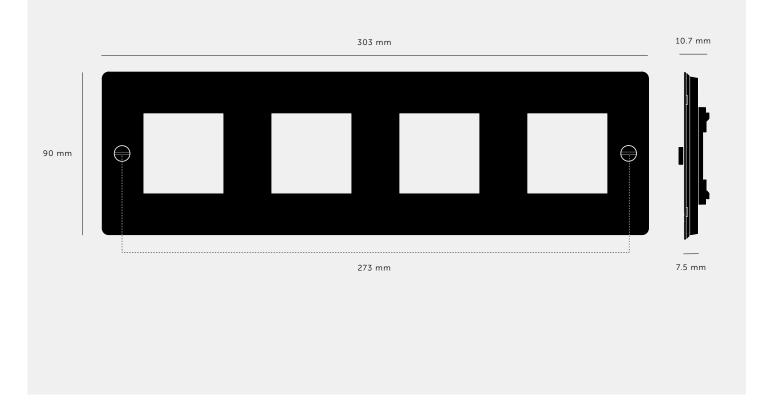
### [ info. CARE INSTRUCTIONS. ]

Wipe with lint free cloth with no loose hairs, avoid using any chemicals. Please note that finishes may age naturally with time and regular use.

### [ please. NOTE.]

### [ type. 4G WALL PLATE / NO INFILL. ]

[ info. MEASUREMENTS.]



### [ info. SPECIFICATIONS. ]

Each plate fits 1 power / 1 module insert.

\*For white products, Socket & module inserts are finished in white. For all other finishes (steel, brass, smoked bronze, black), inserts are finished in black except for Swiss, Danish and Italian sockets, which are graphite.

# [ info. SPECIFICATIONS. ]

4G back box - depth depending on module insert.

[ info. FINISH & SKU NUMBERS. ]		
[ finish. ]	[sku. ]	
White	CPL-142024	
Steel	CPL-072027	
Brass	CPL-052026	
Smoked Bronze	CPL-092028	
Black	CPL-022025	

### [ info. CARE INSTRUCTIONS. ]

Wipe with lint free cloth with no loose hairs, avoid using any chemicals. Please note that finishes may age naturally with time and regular use.

### [ please. NOTE.]

[ type. WALL PLATE. ]

[ info. FAQ SHEET. ]

CATEGORY	QUESTION	ANSWER
GENERAL	Can I combine different modules on the same plate?	Our plates are designed to accommodate a combination of modules, from 1G - 4G. Please refer to our website for purchasing options or contact one of our sales representatives for more information.
EU MODULES	What modules do you stock?	We stock the following modules:  CTM-142035 Toggle Switch / 2 way CTM-142036 Retractive Toggle Switch / 2 way CDM-012406 Dimmer Module / 120W LED / 2 way CDM-012405 Dimmer Module / 100W LED / 2 way CDM-012405 Dimmer Module / 100W LED / 2 way CTM-142037 Intermediate Toggle Switch / 3 way CDM-142038 Dimmer Module / 250W LED / Retractive Multi Location CDM-142040 Intermediate Dummy Dimmer / 3 way CDM-142040 Dummy Dimmer Module / 2 way / Push On Off CDM-142040 Dummy Dimmer Module / Intermediate / 3 way / Push On Off CDM-023405 Dummy Dimmer Module / retractive / Push On Off CDM-142041 1-10V Dimmer CSM-142029 Danish Socket Type K / White CSM-022032 Danish Socket Type K / Graphite Black CSM-142030 Swiss Socket Type J / Graphite Black CSM-142031 Italian Multi Socket Type F + L / White CSM-022033 Swiss Socket Type F + L / White CSM-022034 Italian Multi Socket Type F + L / Graphite Black CSM-142031 Italian Multi Socket Type F + L / White CSM-021896 Schuko Socket Type F / Black CSM-141905 France Belgium Socket / White CSM-021897 France Belgium Socket / White CSM-021898 USB A + USB C Quick Charge / White CXM-021898 USB A + USB C Quick Charge / Black CXM-141907 HDMI / White CXM-021899 HDMI / Black CXM-141908 Telephone Cat 3 / White CXM-021900 Telephone Cat 3 / White CXM-021901 Telephone Cat 3 / Black CXM-141910 TV / White CXM-021902 TV / Black CXM-141911 Blank / White CXM-021903 Tlank / Black CXM-141911 Blank / White CXM-021903 Blank / Black CXM-021903 Blank / Black CXM-023406 Dimmer Compensator Module
MODULES	If I can't find the module insert I want in your range what can I do?	Although we have tried to develop a widely compatible plate system, we cannot guarantee compatibility with other 45mm modules on the open market. Please discuss with a sales rep for special requirements
INSTALL	Will the plates work with my existing wall box?	Please reference the key dimensions of the module and mounting holes when checking compatibility. We always recommend flush mounted wall boxes, which are widely available from major retailers





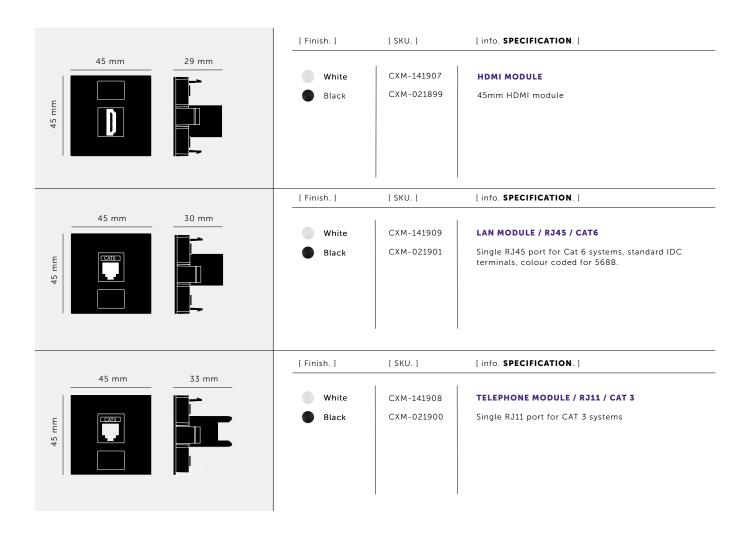
### [ info. CARE INSTRUCTIONS. ]

Wipe with lint free cloth with no loose hairs, avoid using any chemicals. All finishes are prone to ageing. Please note that finishes may age naturally with time and regular use.

### [ please. NOTE. ]

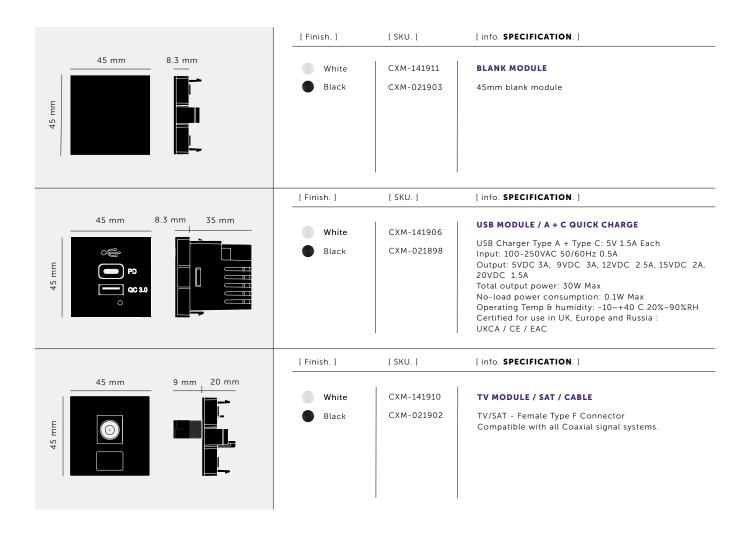
[ type. MODULES. ]

[ info. SPEC SHEET. ]

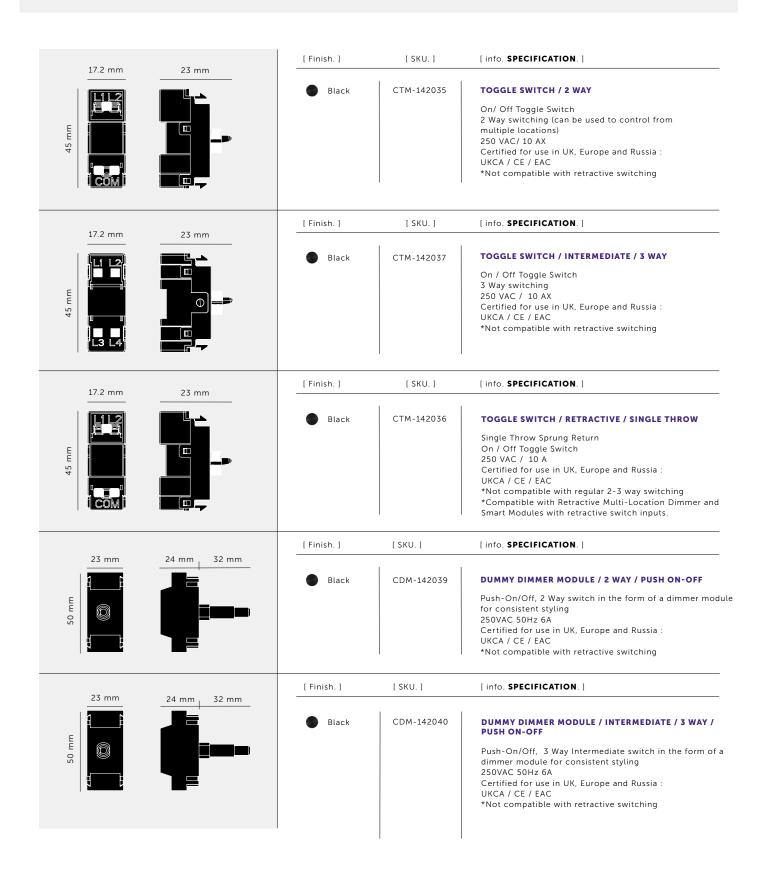


[ type. MODULES. ]

[ info. SPEC SHEET. ]



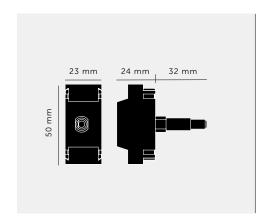
[ please. NOTE. ]



[ please. NOTE. ]

[ type. SWITCH MODULES. ]

[ info. SPEC SHEET. ]



Black

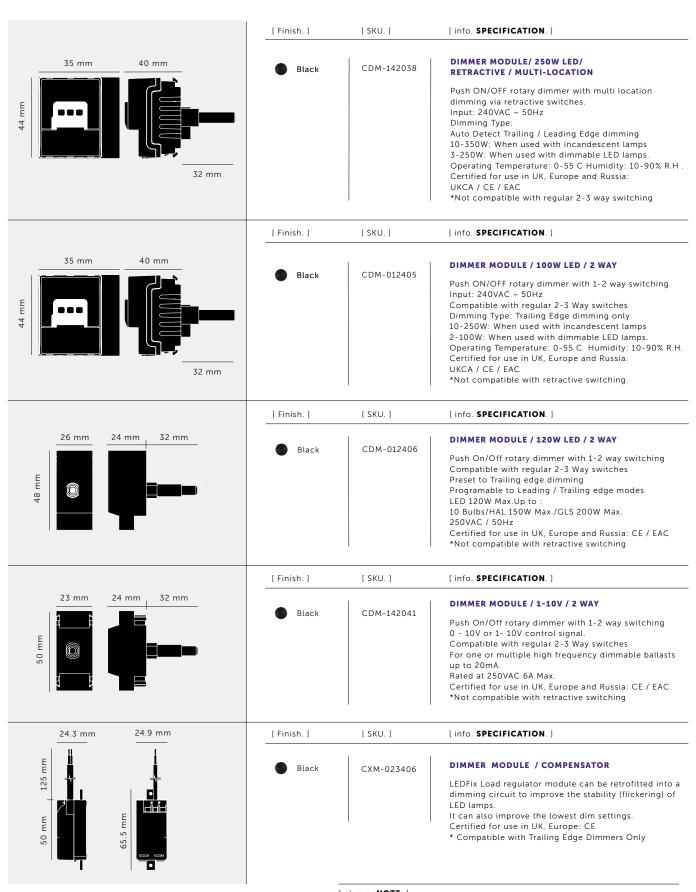
CDM-023405

DUMMY DIMMER MODULE / RETRACTIVE / PUSH ON-OFF

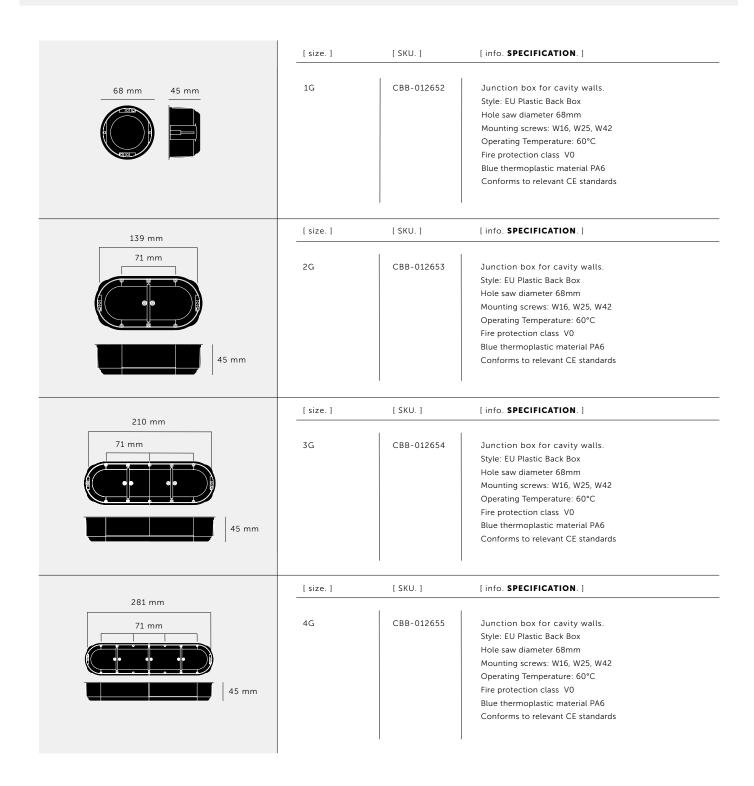
Push On/ Off retractive switch in the form of a dimmer module for consistent styling.
Compatible with Retractive Multi-Location Dimmer and Smart Modules with retractive switch inputs.
250VAC 50Hz
Max Load 300W
Certified for use in UK, Europe: CE
\*Not compatible with regular 2-3 Way Switching

[ please. NOTE. ]

DISCLAIMER: Always consult a trade professional when installing these modules. Buster + Punch is not responsible for the usage or feasibility of installation requirements. This module is suitable for dry locations only.



[ please. NOTE. ]



### [ please. NOTE. ]

# EU ELECTRICITY

**SALES ENQUIRIES** info@busterandpunch.com

FOLLOW US twitter: @busterandpunch instagram: @busterandpunch facebook: busterandpunch

HEAD OFFICE / UK
Sand Martin House
Britten way
Peterborough
PE2 8TY
+44 (0)20 7407 0888

www.busterandpunch.com

**SHOWROOM / UK**47 Charlotte Road
London
EC2A 3QT
+44 (0)20 7407 0888

london@busterandpunch.com

### BUSTER + PUNCH / STOCKHOLM

Artillerigatan 25 114 45 Stockholm +46 (0)85 883 95 50

stockholm@busterandpunch.com

TECH SPEC **BUSTER + PUNCH**